

Welcome to Year

5

Meet the Teaching Staff 2023







Meet the Teaching Staff:



Teachers- Mrs. Turner, Mrs. Picker & Mr. Cartwright

Teaching Assistants- Mrs. Wakefield, Mr. Williamson, Mrs. Ball

















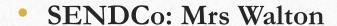


Wider Team



• Senior Leaders: Mrs Jilavu (Acting Headteacher), Mr Morris (Acting Deputy), Miss Wright (Acting Deputy), Mrs Walton (SENDco)


Safeguarding Leads: Mrs Jilavu, Mr Morris,
 Mrs Stone, Miss Wright, Mrs Walton



• Family Support/Pastoral Lead: Mrs Stone

























Both Gates open 8:40- 8:50 daily

12 12	
100 ST 5	3
8	
65	

Year Group	Start	Finish
EYFS	8:50	3:20
Y1	8:50	3:20
Y2	8:50	3:20
Y3	8:50	3:25
Y4	8:50	3:25
Y5	8:50	3:25
Y6	8:50	3:25







* Thory school

Our Timetable:

Y5 Class	8:50 -	9:00-	10:20 -	10:40	10:55	11:15	12:15	1:15 -	2:15 -		3:10 -
Timetable	9:00	10:20	10:40	_	-	-	-	2:15	3:10		3:25
				10:55	11:15	12:15	1:15				
Monday	Register / Morning Work	9:00 – 9:20 Whole School Assembly (Intervention/ Readers)	9:25- 10:40 Maths		SPaG Sharp	English		PM Lesson 1	PM Le	sson 2	Class Story
Tuesday	Register / Morning Work	Maths	Handwriting		Spelling lesson	English	Time	PM Lesson 1	PM Lesson 2		Class Story
Wednesday	Register / Morning Work	Maths	KS2 Assembly (Intervention/ Readers)	KS2 Break Time	SPaG Sharp	English	KS2 Lunch Tir	PM Lesson 1	n PM Lesson 2		Class Story
Thursday	Register / Morning Work	Maths	KS2 Singing Assembly (Intervention/ Readers)	83	Spelling lesson	English	\$	PM Lesson 1	PM Lesson 2		Class Story
Friday	Register / Morning Work	Maths	Times Table Award		SPaG Sharp	English		PM Lesson 1	PM Lesson 2	Whole School Celebration Assembly 2:40-3:10	Class Story







Our Curriculum:





Year 5: Curriculum Coverage


I		nr!! What is it good r?!	Term 3 : NYC	Term 4: How do you sink that which is unsinkable?	Terms 5 and 6: Back in my day The Industrial Revolution and the Great Exhibition and its impact on technology and society. The Museum of Making – Derby		
Focus	Why did it happen? V	War 2 /hat significant events at was life like?	New York – Tourism and Landmarks	The Titanic			
Memorable Experience	National Holocaust Cent	re and Museum - Newark	Plan a Trip to New York	A Day on the RMS Titanic			
English – Key Texts	Goodnight Mister Tom Goodnight Muster Tom 40	The Diary of a Young Girl	The Arrival by Shaun Tan	Titanic: My Story – An Edwardian Girl's Diary 1912	The Great Exhibition of 1851: A Nation on Display The Great Exhibition of 1851 The Great Exhibition of 1851 The Great Exhibition of 1851	David Copperfield (abridged version) David Copperfield	
English – Genres	B Inf New:	character descriptions liographies ormal letters spaper reports rtime Poetry	Narrative writing Persuasive leaflets	Debates – Who was to blame? Diary Writing	Writing a description of slums and factorie Persuasive writing to advertise a product Narrative writing		
Maths	Addition and Multiplication	Value d Subtraction n and Division tions	Frac Decimals and Perimete Stat	n and division tions d percentages r and area istics	Shape Position and direction Decimals Negative numbers Converting units Volume		







Belongings needed:



- No pencil cases- all equipment is required
- Bookpack or small bag with reading books
- No large rucksacks or bags.
 Children may bring a rucksack with a change of clothes if they are Swimming or at an afterschool club
- Label everything!
- Water bottle with water no prime.
- Lunchbox (unless dinners)
- No toys/additional items from home













- Sandwiches or Hot Dinners
- Morning Snacks- Bring from home,
 Fruit, vegetables, fruit winders
 (avoid yoghurts and nuts)
- Lunch Menu on the Website











Uniform Requirements

- Sweatshirt or cardigan burgundy (school logo optional)
- Trousers or shorts plain grey or black
- · Skirt or pinafore plain grey or black
- Polo shirt or shirt white or burgundy (school logo optional)
- Dresses Checked or striped red/burgundy (in warmer weather)
- · Socks or tights black, white or grey
- · Sensible black shoes or boots
- Book pack (unless swimming or at an after school club when a rucksack can be used)

Accessories/Additional Items

- Make up, nail- varnish and false nails should not be worn in school
- Children should not wear fake tan or adhesive tattoos
- · Hair ties must be sensible and kept to a minimum
- Small stud earrings only







PE days: Thursday and Friday. Swimming later in the year.



- Shorts or jogging bottoms- plain grey, black or navy
- T-shirt- plain white or black (logo optional)
- Hoodie/fleece- plain black or grey
- Sensible trainers- black or white
- Children wearing earrings will be asked to cover these up with tape please provide.
- All jewellery (exception of stud earrings) must be removed before PE and Swimming







Partnership- working together



- Home school agreement- Shared on our school website
- Attendance Policy- Shared on our school website














- Reading at home and complete the reading diary.
- Class Libraries.






KS₁

White Rose MATHS



Mastering Number



Key Stage 1 and 2 symbols

The following symbols are used to indica



concrete resources might be useful to help answer the question



a bar model might be useful to help answer the question




drawing a picture might help children to answer the question



children talk about and compare their answers and reasoning



a question that should really make children think. The question may be structured differently or require a different approach from others and/or tease out common misconceptions.




KS2

White Rose MATHS



Swanwick
Skills + Sharp ÷ ×



Key Stage 1 and 2 symbols

The following symbols are used to indicate:



concrete resources might be useful to help answer the question



a bar model might be useful to help answer the question



drawing a picture might help children to answer the question



children talk about and compare their answers and reasoning



a question that should really make children think. The question may be structured differently or require a different approach from others and/or tease out common misconceptions.








- Two trips for the year: Holocaust Centre in Autumn and a trip around the Industrial Revolution in the Summer
- Swanwick story- for information fortnightly
- Key dates- sent out at start of the year and updated termly
- Titanic Day!
- Class Assemblies!









Assessments:


• Year 5 carries out a termly assessment of pupils to check their progress.







School Rules Rewards and Consequences:













Websites:

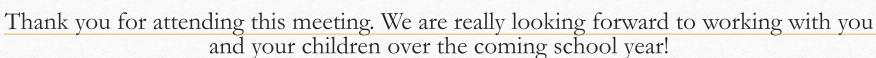
- BBC bitesize
- TT Rockstars- details shared in September











If you want to discuss anything further, please do not hesitate to contact us. our email addresses are

haydn.cartwright@swanwick.derbyshire.sch.uk

kathryn.turner@Swanwick.derbyshire.sch.uk

susie.picker@swanwick.derbyshire.sch.uk

Concerns around SEN/additional needs- melynda.walton@swanwick.derbyshire.sch.uk

General enquiries: info@swanwick.derbyshire.sch.uk

Pastoral: ppod@swanwick.derbyshire.sch.uk





