

Welcome to Year

2


Meet the Teaching Staff 2023







Meet the Teaching Staff:



Teachers- Mrs Sanders, Mrs Hilditch and Mrs Holmes

Teaching Assistants- Mrs Baker

1:1 Support- Miss Tidmarsh, Mrs Baker, Miss Richards, Miss Dean, Mrs Squires



















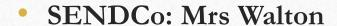


Wider Team



• Senior Leaders: Mrs Jilavu (Acting Headteacher), Mr Morris (Acting Deputy), Miss Wright (Acting Deputy), Mrs Walton (SENDco)


Safeguarding Leads: Mrs Jilavu, Mr Morris,
 Mrs Stone, Miss Wright, Mrs Walton



• Family Support/Pastoral Lead: Mrs Stone

























Both Gates open 8:40- 8:50 daily

12 12	
100 ST 5	3
8	
65	

Year Group	Start	Finish
EYFS	8:50	3:20
Y1	8:50	3:20
Y2	8:50	3:20
Y3	8:50	3:25
Y4	8:50	3:25
Y5	8:50	3:25
Y6	8:50	3:25











PE Days for Autumn A:

Year Group	PE Day(s)
EYFS	Friday
1	Tuesday and Wednesday
2	Tuesday and Thursday
3	Monday and Tuesday
4	Wednesday and Friday
5	Thursday and Friday
6	Monday and Friday


KS1 Class Timetable 2023 - 2024

XXX Class	8:50 -	9:00-	10:00 -	10:20	10:35	11:35	12:00	1:00 -	1:20 -	2:10 -	3:10 -
Timetable	9:00	10:00	10:20	–	-	-	-	1:20	2:10	3:10	3:20
				10:35	11:35	12:00	1:00				
Monday	Register / Morning Work	9:00 – 9:20 Whole School Assembly (Intervention/ Readers)	9:20 – 10:20 RWI Phonics		Maths	Writing		Mastering Number	PM Lesson 1	PM Lesson 2	2 Class Story
Tuesday	Register / Morning Work	RWI Phonics	Handwriting	me	PE	Writing		Mastering Number	PM Lesson 1	PM Lesson 2	2 Class Story
Wednesday	Register / Morning Work	RWI Phonics	KS1 Assembly (Intervention/ Readers)	1 Break Time	Maths	Writing	Lunch	Mastering Number	PM Lesson 1	PM Lesson 2	2 Class Story
Thursday	Register / Morning Work	RWI Phonics	KS1 Singing Assembly (Intervention/ Readers)	KS1	Maths	Writing	KS1	Mastering Number	PE	PM Lesson 2	2 Class Story
Friday	Register / Morning Work	RWI Phonics	Handwriting		Maths	Writing		Mastering Number	PM Lesson 1	PIVI -	Whole School Celebration ssembly 2:40- 3:10





Our Curriculum:



Long Term Planner


	Terms 1 and 2: Victorian time travellers	Terms 3 and 4: Passport to India	Terms 5 and 6: It's Alive!		
Focus	History	Geography			
English – Key Texts	Pirates of Scurvy Sands Pirates Next Door Treasure Island Oliver Twist Ofiver Twist Island	The Enormous Crocodile The Drum Little Red Riding Hood Hansel and Gretel Prum Filtrie Hansel and Gretel Hansel and Gretel	The Tunnel The Hodgeheg The Magic Faraway Tree The Hodgehes Dick King Smith The Tunnel Anthony Browne		







Belongings needed:



- No pencil cases- all equipment is supplied
- Book pack with reading books
- No Rucksacks, book bag only
 Children may bring a rucksack with a change of clothes if they are
 Swimming or at an afterschool club
- Water bottle
- Lunchbox (unless dinners)
- No toys/additional items from home




Label Everything!







Lunch and Snacks:



- KS1 Universal Free School Meals
- Sandwiches or Hot Dinners
- Morning Snacks- Bring from home,
 Fruit, vegetables, fruit winders
 (avoid yoghurts and nuts)
- Fruit provided by school in the afternoon
- Lunch Menu on the Website









- Trousers or shorts- plain grey or black
- Skirt or pinafore- plain grey or black
- Sweatshirt or cardigan- burgundy (logo optional)
- Polo shirt or shirt- white or burgundy (logo optional)

Dresses- in warmer weather. Checked or striped red

Socks or tights- black, white or grey

Footwear- sensible black shoes or boots

Accessories/Additional Items

Make up, nail- varnish and false nails should not be worn in school.

Children should not wear fake tan or adhesive tattoos.


Hair ties must be sensible and kept to a minimum.












- Shorts or jogging bottoms- plain grey, black or navy
- T-shirt- plain white or black (logo optional)
- Hoodie/fleece- plain black or grey
- Sensible trainers- black or white
- Children wearing earrings will be asked to cover these up with tape
- All jewelry must be removed before PE and Swimming







Partnership- working together



- Home school agreement- shared on our school website
- Attendance Policy- shared on our school website
















- Book types
- Routine
- Diaries
- Phonics scheme
- Class library





KS₁

White Rose MATHS



Mastering Number



Key Stage 1 and 2 symbols

The following symbols are used to indica



concrete resources might be useful to help answer the question



a bar model might be useful to help answer the question



drawing a picture might help children to answer the question



children talk about and compare their answers and reasoning



a question that should really make children think. The question may be structured differently or require a different approach from others and/or tease out common misconceptions.









- 5 home reads per week
- Spellings to practice at home

New Homework policy to be released soon











- School trip information will be communicated through the Swanwick Story
- Key dates- sent out at start of the year and updated termly
- Wow days over the year Victorian day, India day
- Wildlife visit in the summer term.
- Y2 Christmas Play









Assessments:

• Phonics screening check – summer term

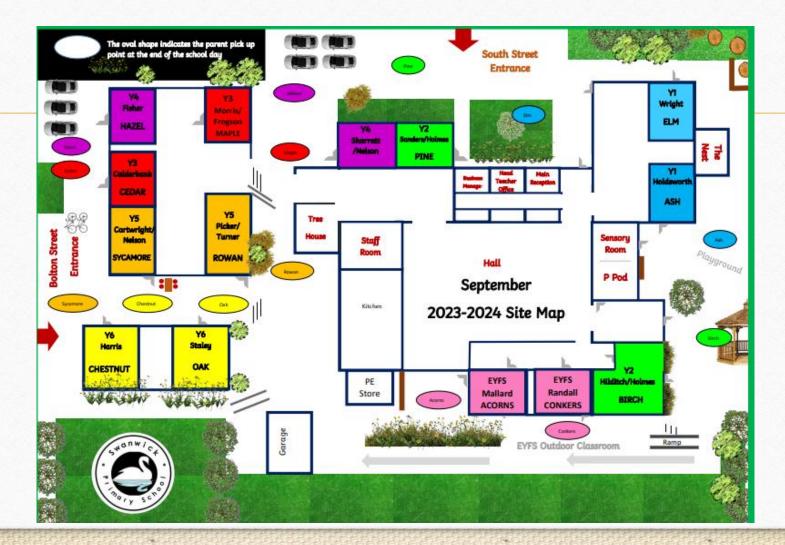








My New Classroom










School Rules Rewards and Consequences:













Websites:

- Topmarks: teaching resources, interactive resources, worksheets, homework, exam and revision help
- Hit the Button Quick fire maths practise for 6-11 year olds (topmarks.co.uk)









Thank you for attending this meeting. I am really looking forward to working with you and your children over the coming school year!

If you want to discuss anything further, please do not hesitate to contact me. My email address is

gemma.hilditch@swanwick.derbyhire.sch.uk

katie.hicklin@swanwick.derbyshire.sch.uk

helen.holmes@swanwick.derbyshire.sch.uk

Concerns around SEN/additional needs- melynda.walton@swanwick.derbyshire.sch.uk

General enquiries: info@swanwick.derbyshire.sch.uk

Pastoral: ppod@swanwick.derbyshire.sch.uk



