

Swanw

Meet the Teaching Staff:

Teachers- Miss Wright and Mrs Holdsworth

0

Teaching Assistants- Miss Worsey, Mrs Marriott, Miss Fox and Mrs Watson

1:1 Support- Miss Beeston




Wider Team

- Senior Leaders: Mrs Jilavu (Acting Headteacher), Mr Morris • (Acting Deputy), Miss Wright (Acting Deputy), Mrs Walton (SENDco)
- Safeguarding Leads: Mrs Jilavu, Mr Morris, Mrs Stone, Miss Wright, Mrs Walton
- **SENDCo:** Mrs Walton

0

Family Support/Pastoral Lead : Mrs Stone








Arrival and Finish:

Both Gates open 8:40- 8:50 daily




Year Group	Start	Finish
EYFS	8:50	3:20
Y1	8:50	3:20
Y2	8:50	3:20
Y3	8:50	3:25
Y4	8:50	3:25
Y5	8:50	3:25
Y6	8:50	3:25



Belongings needed:

- No pencil cases- all equipment is supplied
- Bookpack with reading books
- No Rucksacks- optional for Y5 and 6 Children may bring a rucksack with a change of clothes if they are Swimming or at an afterschool club
- Label everything!
- Water bottle

- Lunchbox (unless dinners)
- No toys/additional items from home
- Morning Snack






Lunch and Snacks:

- KS1 Universal Free School Meals
- Sandwiches or Hot Dinners

- Morning Snacks- Bring from home, Fruit, vegetables, fruit winders
 (avoid yoghurts and nuts)
- Lunch Menu on the Website







Our Timetable:

Y1 Class Timetable	8:50 – 9:00	9:00- 10:00	10:00 - 10:20	10:20 - 10:35	10:35 - 11:35	11:35 - 12:00	12:00 - 1:00	1:00 - 1:20	1:20 - 2:10	2:10 - 3:10		3:10 - 3:20
Monday	Register / Morning Work	9:00 – 9:20 Whole School Assembly (Intervention/ Readers)	9:20 – 10:20 RWI Phonics	KS1 Bre	Maths	Writing	KS 1	Mastering Number	Enquiry	Music		Class Story
Tuesday	Register / Morning Work	RWI Phonics	Handwriting / Active Hands	ak Tim e	Maths	Writing	Lu nc h Ti	Mastering Number	PE / P	PE / PHSE		Class Story
Wednesda y	Register / Morning Work	RWI Phonics	KS1 Assembly (Intervention/ Readers)		Maths	Writing	me	Mastering Number	PE / Enquiry			Class Story
Thursday	Register / Morning Work	RWI Phonics	KS1 Singing Assembly (Intervention/ Readers)		Maths	Writing		Mastering Number	Science	RE		Class Story
Friday	Register / Morning Work	RWI Phonics	Handwriting / Active Hands		Maths	Writing		Mastering Number	Computing /Provision	Spellin g Quiz	С	nole School elebration mbly 2:40-3:10



[©]Our Curriculum:

	Term 1: Home and Away	Term 2: Fire Fire!	Term 3: Poles Apart	Term 4: To Infinity and Beyond!	Term 5: Live, Thrive, Evolve!	Term 6: Flower Power
Focus	Geography and Science	History and Geography	Geography and Science	Geography and Science	Science and History	Science
	The Colour Monster Building a Home The Koala Who Could	The Gingerbread Man Vlad and the Fire of London The Longest Journey Advert	Lost and Found Snow Poetry Penguins	Here We Are Man on the Moon advert Man on the Moon Toys in Space	Senses Poetry Lighthouse Keeper's Lunch My Body	My Bean Diary How to Plant a Seed The Enormous Turnig
English – Key Texts			VE TO		Body SPEEd	Cigantic Cigantic Cigantic Cigantic Cigantic
English – Genres	Non-fiction captions and labels Emotions and feelings Labels and Diagrams Sequence instructions- How to build a house	Traditional Stories Report Retelling Narrative	Poetry Information	Lists Letters Descriptions Posters and leaflets	Information Text Poetry Narrative	Narrative Instructions



Long Term Planner



[©]Our Curriculum:

	Term 1: Home and Away	Term 2: Fire Fire!	Term 3: Poles Apart	Term 4: To Infinity and Beyond!	Term 5: Live, Thrive, Evolve!	Term 6: Flower Power	
Maths	Addition and Su	lue to 10 ubtraction to 10 ape lue to 20	Addition and Su Length a Weight ar	lidation ubtraction to 20 nd Height nd Volume idations	Consolidation Multiplication and Division Fractions Position and Direction Place Value to 100 Money Time		
Science	Animals in hot countries Seasonal changes in UK Sorting Materials Experiment- Dissolving the Gingerbread Man!	4 Seasons STEM project- Building a bridge	M project- Building STEM- Boat Making- Materials		Human Body Staying Healthy 5 Senses	Plant Life Cycle Growth Seasonal Change	
History	N/A	Fire of London Guy Fawkes Bonfire Night	N/A	Neil Armstrong Events and Sequence Historical Enquiry- Answer Questions	Local History Florence Nightingale Childhood and Memories	N/A	
Geography	Local Knowledge Location of Swanwick Location of Australia 5 Continents	Location of London London landmarks	Location of Arctic and Antarctica 7 oceans Features- Hot and Cold Climates	Galaxy Earth	N/A	N/A	
Religious Education	Who is a Christianity? What do they believe?	How and Why we Celebrate- Christmas	What can we learn from Sacred Books	How and Why we Celebrate- Easter	Who is Jewish?	Why should we care for the world?	
Computing	Online Safety Logging in	Coding and Mapping	Paint and Digital Drawings	Games Software	Photos and Digital Changes	Easy View to investigate plants and nature Photographs of nature	



Parent's following alternative religions can opt their children out of RE



[©]Our Curriculum:





purple mash @simple



Great Fire of London: September 1666 - Children's song with words by Al Start





Seven Continents Song



Swanw;


Mary

°

sch







- Trousers or shorts- plain grey or black Skirt or pinafore- plain grey or black
- Sweatshirt or cardigan- burgundy (logo optional)
 - Polo shirt or shirt- white or burgundy (logo optional)
 - Dresses- in warmer weather. Checked or striped red
 - Socks or tights- black, white or grey
- Footwear- sensible black shoes or boots

Accessories/Additional Items

Make up, nail- varnish and false nails should not be worn in school.

Children should not wear fake tan or adhesive tattoos.

Hair ties must be sensible and kept to a minimum.







- Shorts or jogging bottoms- plain grey, black or navy
- T-shirt- plain white or black (logo optional)
- Hoodie/fleece- plain black or grey
- Sensible trainers- black or white
- Children wearing earrings will be asked to cover these up with tape
- All jewellery (exception of stud earrings) must be removed before PE and Swimming


Reading:



- Children will read in school daily as part of their hourly phonics session.
- They will read decodable books from the Read Write Inc scheme and

then these will be sent home to allow children to practise reading with fluency.

- All children will have a phonics packet to take home, containing a reading book, speed sounds book and diary. It would be highly beneficially to read daily with your child and record this in their diary.
- At certain points in the year additional words will be sent home or put on Tapestry to help children to practise their decoding skills.
- Class library- Children will bring home an additional library book to share with a grown-up.







White Rose



Key Stage 1 and 2 symbols

The following symbols are used to indice



concrete resources might be useful to help answer the question



a bar model might be useful to help answer the question



drawing a picture might help children to answer the question





children talk about and compare their answers and reasoning



a question that should really make children think. The question may be structured differently or require a different approach from others and/or tease out common misconceptions.

Mastering Number






Partnership- working together


- Home school agreement- shared on our school website
- Attendance Policy- shared on our school website







Planned Visits and Events:



- Keep and eye on the Swanwick Story and Tapestry
- Key dates- sent out at start of the year and updated termly
- Rough terms for trips every class will have at least one visit off site- our Year 1 trip is usually in the Summer Term
- Additonal experiences planned on site-

0

EYFS,Y1+Y2 Christmas Play, Fire Engine Visit, Themed Days, Bedtime Reading and Breakfast Reading, Science Week, Orienteering Day (Y1)

Homework:



 $\sum_{i=1}^{N} a^{nw} i^{o} r^{i}$

- Homework Policy To be shared by the end of this term with parents
- Reading focus-books sent home, library books or own books





Assessments:

Statutory Test

0

• Year 1 Phonics Screening Week – WC 10th June 2024

Classroom Assessment

- Phonics Termly Assessments- used to regroup children and establish areas of focus (updates via Tapestry)
- Maths end of block assessments
- Writing Moderations



School Rules Rewards and Consequences:





s_{n} a_{n} w_{i} c_{f} * r_{p} r_{i} h_{0} r_{y} s_{c} r_{0}

Holiday Preparation

- Talk positively about the move to year 1 and play down your own anxieties if you have them.
- Talk to your little one about what is coming up in September- revisit this slide show. Look at the map and the pick up points.
- Discover the magic loop (to peg clothes up)
- Read, read, read.
- Talk about the things you need to take to school and bring home each day for example, your jumper, coat, book bag and water bottle.
- Talk about how you are feeling and know how to calm yourself down if you are feeling cross.
- Practice putting on and fastening your shoes and coat
- Relax and have some fun!





Thankyou!

0

Thank you for attending this meeting. I am really looking forward to working with you and your children over the coming school year!

If you want to discuss anything further, please do not hesitate to contact me. My email address is

Elm Teacher: Jenny.wright@swanwick.derbyshire.sch.uk

Ash Teacher: Michaela.Holdsworth@swanwick.derbyshire.sch.uk

Concerns around SEN/additional needsmelynda.walton@swanwick.derbyshire.sch.uk

General enquiries: info@swanwick.derbyshire.sch.uk

Pastoral: ppod@swanwick.derbyshire.sch.uk

